

But the

said to



at his or at his physical



Print and cut out one set of cards for every 2–3 students if you want to encourage team work. Or provide one for each student. Put the cards into envelopes or small plastic bags. Have the students put the cards in the proper order. When finished, read the verse together and/or assign different students to read the verse. You will use these cards for Lessons 8–13.






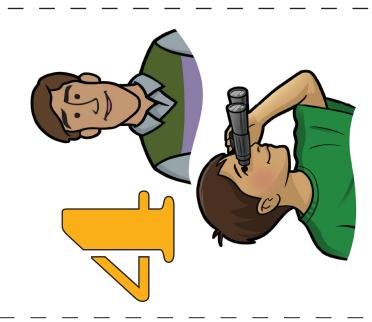
For the



does not








Print and cut out one set of cards for every 2–3 students if you want to encourage team work. Or provide one for each student. Put the cards into envelopes or small plastic bags. Have the students put the cards in the proper order. When finished, read the verse together and/or assign different students to read the verse. You will use these cards for Lessons 8–13.



but the





Print and cut out one set of cards for every 2–3 students if you want to encourage team work. Or provide one for each student. Put the cards into envelopes or small plastic bags. Have the students put the cards in the proper order. When finished, read the verse together and/or assign different students to read the verse. You will use these cards for Lessons 8–13.